

Calibration Instruments

DG₂

Dew-Point Generator





The DG2 has two stages of gas-flow mixing which allow it to generate dew points down to -75 °Cdp (-103 °Fdp). The great strengths of the DG2 are its ease of use and its flexibility in manually generating an accurate target dew point by fine tuning the gas mix via its flow metering valves. Infinite mixing is

Highlights

Operation range of -75...+20 °Cdp (-103...+68 °Fdp) suiting the vast majority of calibration requirements

achievable within its working range.

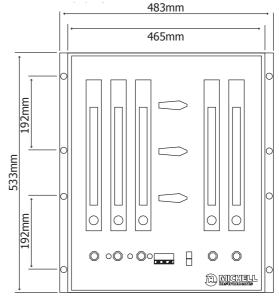
- Simple operation through manual flow mixing
- Flexibility in generating precise target dew-point temperature
- Generated output responds quickly to a change of set point
- Stable humidity generation

Technical Specifications

recinical opeci	
Mixing stages	2 stage
Humidity range	-75+20 °Cdp (-103+68 °Fdp)
Gas supply	8 Nl/min (17 scfh) -1 air @ 1 barg (11 psig) and -75 °Cdp (-103 °Fdp)
Gas output	15 NI/min (2.110.6 scfh) air @ 0.51 barg (714 psig)
Filter	Particulate filter
Saturator	Polycarbonate and porous polyethylene sinter
Heating	Finned heating elements, 500 watts, fan circulation
Power supply	220240 V, 50Hz or 100120 V; 60Hz
Storage temperature	+5+40 °C (+41+104 °F) (with saturators empty)
Operating temperature	+18+24 °C (+64+75 °F)
Enclosure size	19" sub-rack x 12U high x 400 mm (15.8") deep
Weight	20 kg (44 lbs)

Dimensions

Front View



Depth: 400mm

Please note: Michell Instruments adopts a continuous development program which sometimes necessitates specification changes without notice. Issue No: DG2_97333_V1_EN_0123



ADG400

Air Source Dryer Generator Reference

Advanced Dew-Point Generator



The ADG400 is designed for use as part of a hygrometry calibration system. It is capable of repeatable generation of dew points across a range of -80 °C...+20 °C, when used in conjunction with the Michell Instruments PSD2 pressure-swing dryer.

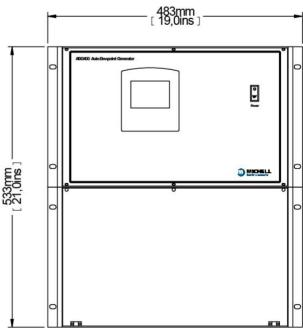
The generation technique is based on the volumetric mixing of dry and wet gases. It gives the fastest response when changing between set points in comparison to other dew-point generator technologies (such as two-temperature, two-pressure or a combination of both).

Technical Specifications

recillical Spec	
Output Range	-80 °C+20 °C dew point
Output Stability	< 0.05 °C
Repeatability	0.5 °C
HMI	Full-color touch screen
Set Points	11-point factory setup set-point table @ 10 °C intervals. 13-point user configurable set-point table
Operating Modes	Manual, Timed Profile, Remote Command
Digital Communications	USB (Virtual Serial Port) for remote operation of HMI via a PC, or changing set points via remote commands
Power supply	IEC Socket 80264 V AC (4763 Hz) or 113370 V DC
Power Consumption	400 VA Max.
Operating Temperature	23 °C ±3 °C (73.4 °F ±5.4 °F)
Storage Temperature	5 °C50 °C (41 °F122 °F)
Gas Input Requirements	Compressed air from PSD2 Pressure Swing Dryer, set up with ADG400 as matched pair
Gas Input Pressure	2.0 barg (29.0 psig)
Gas Input Moisture Content	< 0.4 ppm _v
Gas Output Flow Rate	5 NI/min from -80 °C10 °C frost point, 4 NI/min at 1 °C decreasing to 1 NI/min at +20 °C dew point
Enclosure	Painted aluminum
Dimensions	19" Subrack, 12U Height, ~360 mm Depth
Filtration	Inlet particulate filter
Gas Connections	6 mm Swagelok® Tube
Weight	23 kg

Dimensions

Front View



Highlights

- Full-color touch-screen HMI
- 11-point factory programmed dew-point setpoint table from -80 °C to +20 °C at 10 °C intervals
- 13-point user programmable dew-point setpoint table
- 3 programmable 13-point automatic calibration profiles with customizable timings
- Change set points using serial commands via built-in USB port
- Remote Access mode allows HMI to be operated using a connected PC
- Temperature-controlled enclosure to ensure output stability and repeatability

Please note: Michell Instruments adopts a continuous development program which sometimes necessitates specification changes without notice. Issue No: ADG400_97622_V1_EN_0123





Calibration Instruments

VDS3Dew-Point Generator





The VDS3 is a sophisticated computer controlled dew-point generator that operates in the range of -100...+20 °Cdp (-148...+68 °Fdp). Individual three stage mass flow controllers select precise proportions of wet and pre-mixed air. Humidity injection is achieved by a liquid mass flow controller and controlled evaporation system. The Vapor Delivery System (VDS) gives repeatable and flexible control of the generated dew point and can be programmed with up to 13 presets that can be activated manually or as part of an automatic calibration program.

Highlights

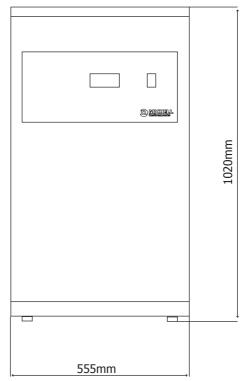
- Operation range of -100...+20 °Cdp (-148...+68 °Fdp) suiting the calibrated range of almost all dew-point sensors
- · Fully automated remote control
- Mass flow controlled mixing of wet and dry flows ensures complete repeatability of set points
- Generated output responds quickly to a change of set point
- System optimized for excellent output stability (±0.5 °C / ±0.9 °F)

Technical Specifications

	recinical opecinications	
Dew-point range	-100+20 °Cdp (-148+68 °Fdp) (factory default preset values= -100, -90, -80, -70 -60, -50, -40, -30, -20, -10, 0, +10 and +20 °C (+68 °F))	
Output stability	±0.5°C (±0.9°F)	
Required gas supply	30 Nl/min (63.6 scfh) @ 4.8 barg (70 psig) pressure and <13.8 ppb _v (–100 °C / -148 °F atmospheric dew point) moisture content	
Gas output	10 NI/min (21.2 scfh) @ 0.5 barg (7.3 psig)	
Cable connection	USB (type B) for PC Control RS485 (9 way D plug) for Setup	
Water reservoir	Material= ABS Capacity= 1 litre	
Power supply	220240 V AC or 100120 V AC 50/60 Hz	
Power consumption	500 Watt maximum	
Power connector	3 pin IEC	
Power supply fuse	3A (F) quick blow	
Operating temperature	+10+40 °C (+50104 °F)	
Construction	Painted diecast aluminum enclosure with smoked glass door. Overall dimensions = 1020 x 555 x 600 mm (40 x 22 x 24") h x w x d	
Weight	65 kg (143 lbs) maximum	

Dimensions

Front View



Depth: 600mm

Please note: Michell Instruments adopts a continuous development program which sometimes necessitates specification changes without notice. Issue No: VDS3_97336_V1_EN_0123

